
# PANO 5.25"

WOODWORKS® LINEAR SOLID & VENEERED WOOD PANELS



**CERTIFICATIONS & COMPLIANCE** 



## **FEATURES**



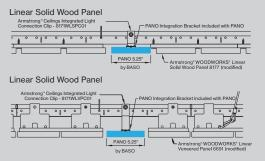
## PERFORMANCE

 Coordinates with Woodworks® Linear & Veneered ceiling panel

Armstrong COMPATIBI F

- Up to 124lm/W
- · High performance opal cover
- Remote mountable LED driver
- Damp rated

## WoodWorks® Grille Ceiling Integration



## **REMOTE MOUNTING**

Quick and easy electrical connection

REMOTE MOUNTING



## **Catalog Number Example**

PANO5-WLS-BL-PS-OP-27K-C80-UNV-010V-0550LF-ST-04FT

А	В	С	D	E	F	G	Н	I.	J	L	M

WLS

A RANGE	
PANO 5.25"	PANO 5

# **CEILING TYPE** WoodWorks® linear

solid wood panels	
WoodWorks® linear	WLV
veneered panels	
please contact your Armstron rep for the Integrated Light C Clip for the specified ceiling to	onnection

**G** COLOR

White	WH
Black	BL
-	

# **D** POWER FEED LENGTH

4' standard integrated	ΡS
10' medium remote option	ΡM
30' long remote option	ΡL

power feed distance denotes secondary wiring from detachable driver box to fixture; driver box comes with a 6ft conduit for primary wiring

# **G** LENS

HP opal cover

ΟP

## **Э** сст

2700 K	2 7 K
3000K	3 0 K
3500 K	3 5 K
4000K	4 0 K
Custom CCT	ХХК

## **G** CRI

CRI > 80	C 8 0
CRI > 90	C 9 0

0	VOLTAGE					
	120V / 277V					

20V / 277V	UNV

# DIMMING

0-10V 1%	010V
Lutron EcoSystem	LES1
Quantum, Vive, GRAFIK Eye,	
HomeWorks	
Power over ethernet	POEC
consult customer service for c	ompatibility
Custom dimming	XXXX
consult customer service for c	ompatibility

# OUTPUT LM/FT

550 lm/ft 100% I	0 5 5 0 L F
775lm/ft 100% ∓	0775LF
1000 lm/ft 100% ∓	1000LF

# CIRCUIT / EM

Single circuit	*
* leave blank	
EMB EM battery pack	EMB
emergency battery pack only for 120/ 277V option	
(90 minute emergency operatio	n)

# **O** SHAPE / PATTERN

## **DIMENSIONS IN FT**

4' fixture	0 4 F T
6' fixture	0 6 F T
8' fixture	0 8 F T

fixture replaces full length of ceiling panel; please see table on next page and fixture length dimensions





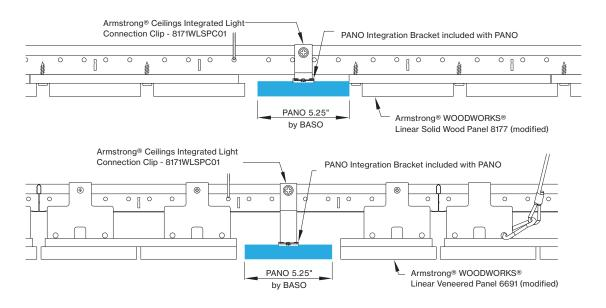
## **Technical data**

	SIZE TYPE	LED COLOR TEMPERATURE	INPUT WATTS	DELIVERED LM TOTAL	LIGHT DISTRIBUTION	DELIVERED LUMEN DIRECT	OPTICAL EFFICIENCY	LUMINAIRE
<b>PANO 5.25"</b> e LED	8' opal	40K	35.4 W	4400 lm	100% down	4400 lm	81%	<u>110lm/W</u>
e <sup>2</sup> LED	8' opal	40 K	50.5 W	6200 lm	100% down	6200 lm	81%	106 lm/W
e <sup>2+</sup> LED	8' opal	40 K	67.3 W	8000 lm	100% down	8000 lm	81%	98 lm/W

for 27 K, 30 K or 35 K multiply Im value by 0.96

## WoodWorks® Grille Ceiling System Integration

(for more ceiling options, please see CEILING OPTIONS pages)



# Available lengths for ceiling types

CEILING TYPE	2FT	4FT	6FT	8FT
WoodWorks <sup>®</sup> Grille Tegular % <sub>16</sub>	23.375"	47.375"	n/a	n/a
WoodWorks <sup>®</sup> Grille Tegular <sup>15</sup> ⁄16	23"	47"	n/a	n/a
WoodWorks <sup>®</sup> Grille Classic	23"	47"	71"	95"
WoodWorks® Grille Forte	*23"	47"	71"	95"
WoodWorks <sup>®</sup> Linear Solid Wood panels	*23"	*47"	*71"	95"
WoodWorks® Linear Veneered panels	*23"	*47"	*71"	95.25"

\*Woodworks ceilings are not available in this length. Wood panels need to be cut in the field to fit this length.

## INTEGRATED LIGHT CONNECTION CLIP

Armstrong <sup>®</sup> Ceilings Integrated Light Connection Clip	visit armstrongceilings.com /linearlighting

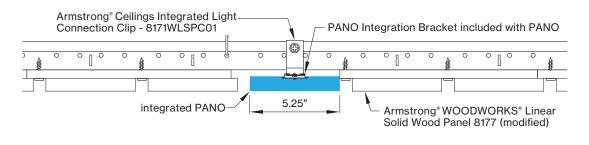
please contact your Armstrong Ceilings rep


# WoodWorks® ceiling systems

BASO PANO is only approved for Armstrong<sup>®</sup> WoodWorks Grille Tegular 9/16, WoodWorks Grille Tegular 15/16, WoodWorks Grille, WoodWorks Linear Solid Wood panels and WoodWorks Linear Veneered panels ceiling systems. Refer to armstrongceilings.com for installation instructions related to the ceiling products.

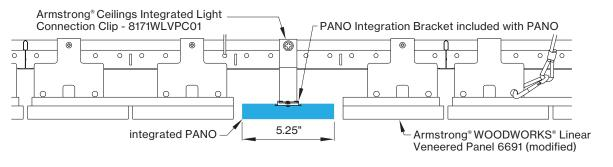
## WLS - ARMSTRONG® WOODWORKS® LINEAR SOLID WOOD PANELS

#### WLS view from below





WLV - ARMSTRONG® WOODWORKS® LINEAR VENEERED PANELS





WLV view from below

# **PANO** mounting instructions

Get access to the PANO mounting instructions faster by scanning the QR code.

https://www.basolighting.com/ resources/mounting-instructions/ pano

